NPTEL EXAMINATION REGISTRATIONS July-Dec 2022 (RGUKT – BASAR)

(Exam Link is open till August 19th 2022)

STEPS FOR EXAM REGISTRATION

Regarding Fee Payment and Scholarship:

This Semester there is NO BULK Payment.

• But, for the benefit of our students, NPTEL has graciously consented to provide Scholarship (50 % for Local Chapter Students) for this run also.

• This Means, RGUKT Basar students who register as Local Chapter students in their Enrollment and Examination forms would pay INR 1000 as exam fee (per course), AFTER Passing the Exam, NPTEL would REFUND Back INR 500 to their Bank accounts directly (Local chapter Scholarship). (Max 1 course under Scholarship).

Step 1:

Certification exam registration URL is: https://examform.nptel.ac.in/

Then, login with your credentials (same as used for course enrollment)



.,		Username
Microsoft Account		Username
Google	OR	Password
Facebook		Password
1 4 4 4 4 4 4 4 4 4 4 4 4 4 4 4 4 4 4 4		Sign In

NPTEL HELPLINE: (044) 2257 5905 | (044) 2257 5908

email: support@nptel.iitm.ac.in

Step 2 : Dashboard



Jul - Dec 2022 Exam Form

roshan@rgukt.ac.in ▼

Select Exam Semester

Exam Dashboard

Personal Info

E Courses

Select City

Review and Finish

Hi roshan@rgukt.ac.in

Welcome to the NPTEL Exam Form registration page.

Before you start, please go through the **Timelines and Guidelines** and **Final Course List**

Important Note: Kindly use the latest versions of Google Chrome or Mozilla Firefox to fill in the Application Form. Use Mouse to move between fields for entry of data instead of using Tab Key. Fields marked with * are mandatory.

Go to Personal Info

Step 3 : Fill up Personal Info



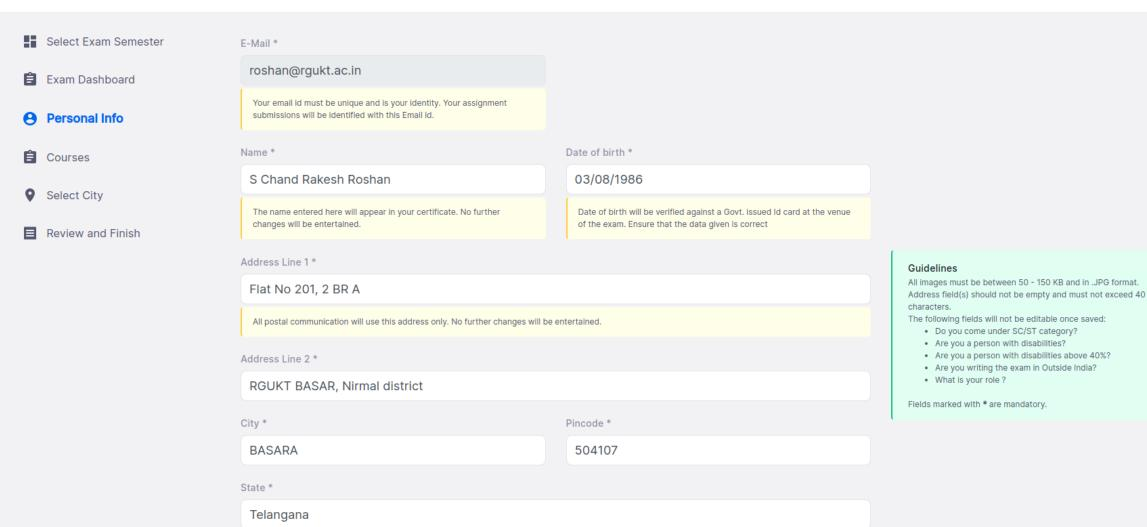
Jul - Dec 2022 Exam Form

roshan@rqukt.ac.in •

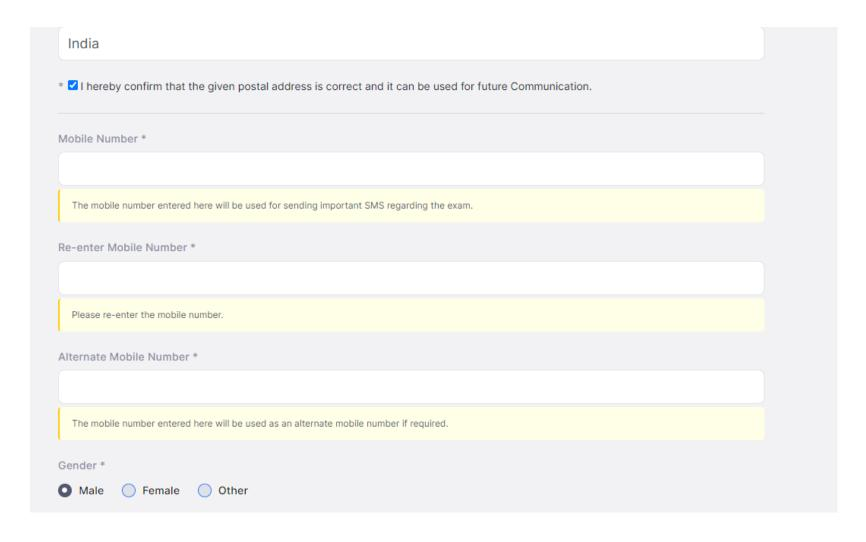
· Do you come under SC/ST category? · Are you a person with disabilities? · Are you a person with disabilities above 40%?

· What is your role?

· Are you writing the exam in Outside India?

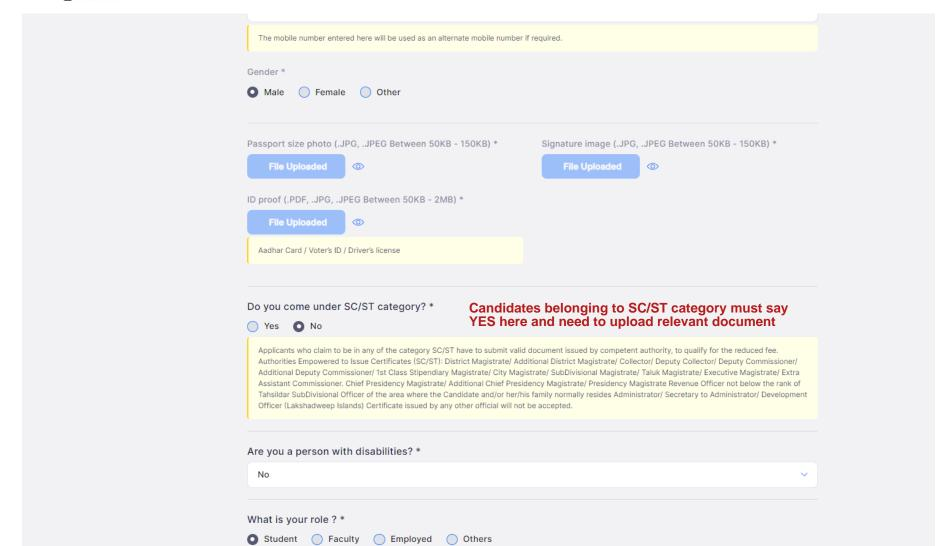


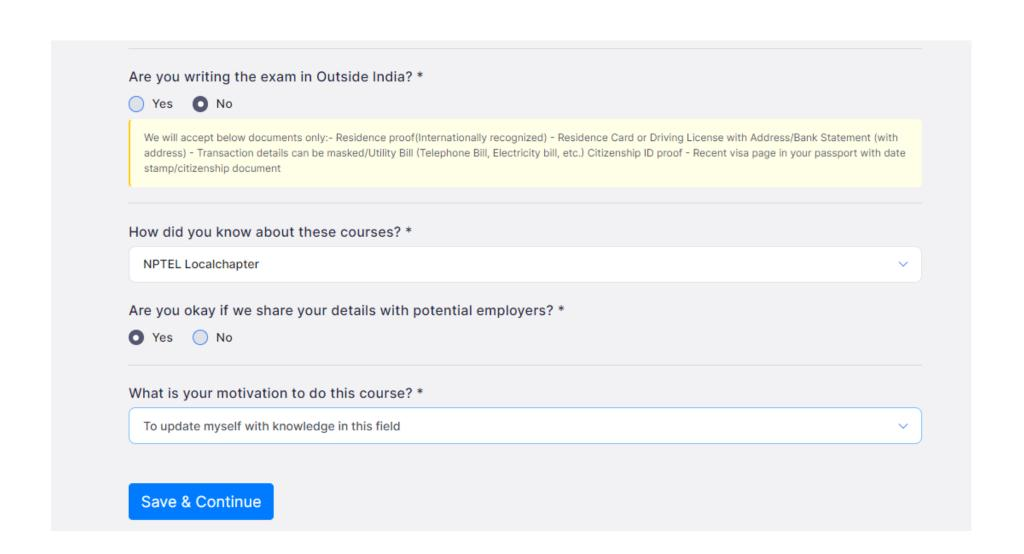
Step 3 : Fill up Personal Info



Step 3: Upload Files (upload relevant files)

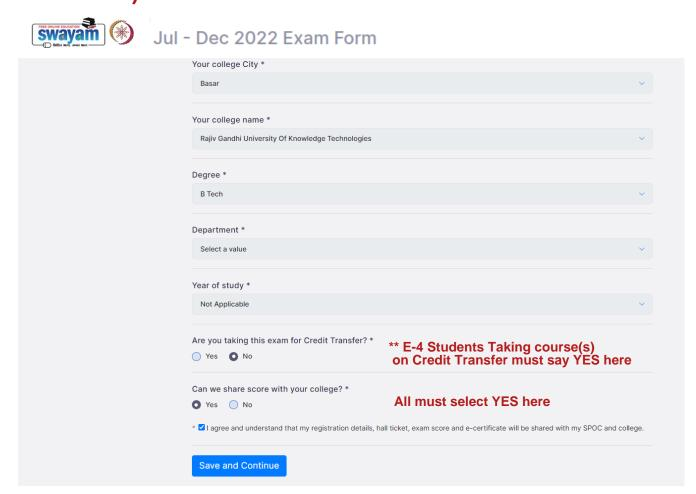




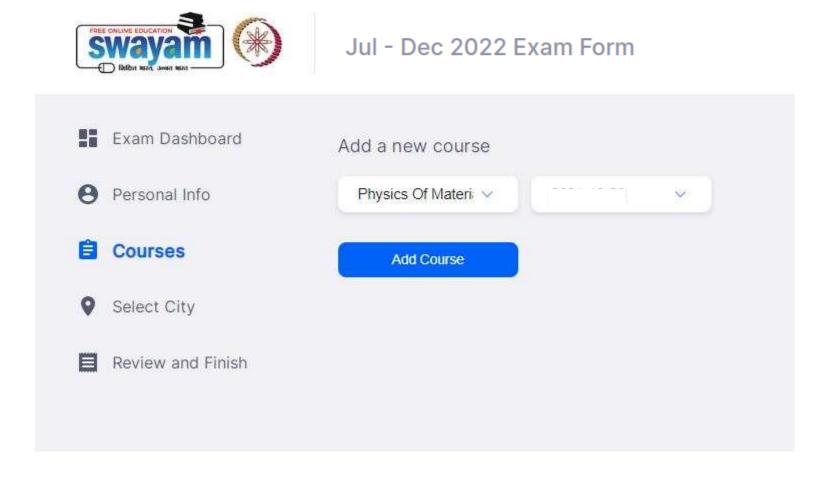


Step 4: Fill up College Details (and other details)

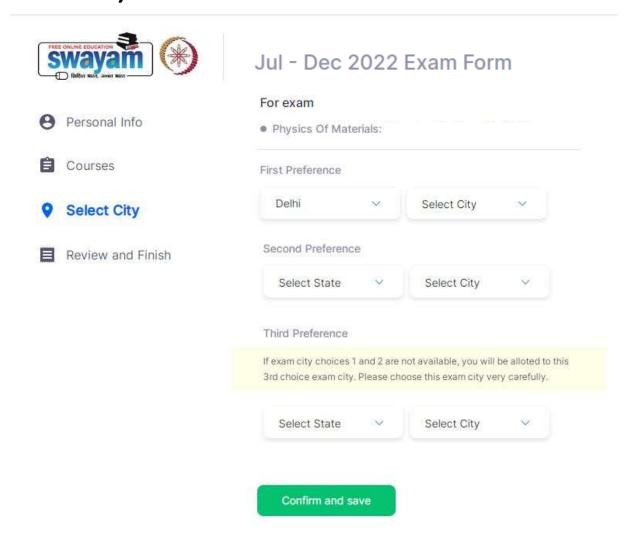
All must say YES to'can we share scores with
your college'(Mandatory for Scholarship and
Credit Transfer)



Step 5: Choose Exam Courses and dates



Step 6 : Choose Exam Cities (your Preferences)

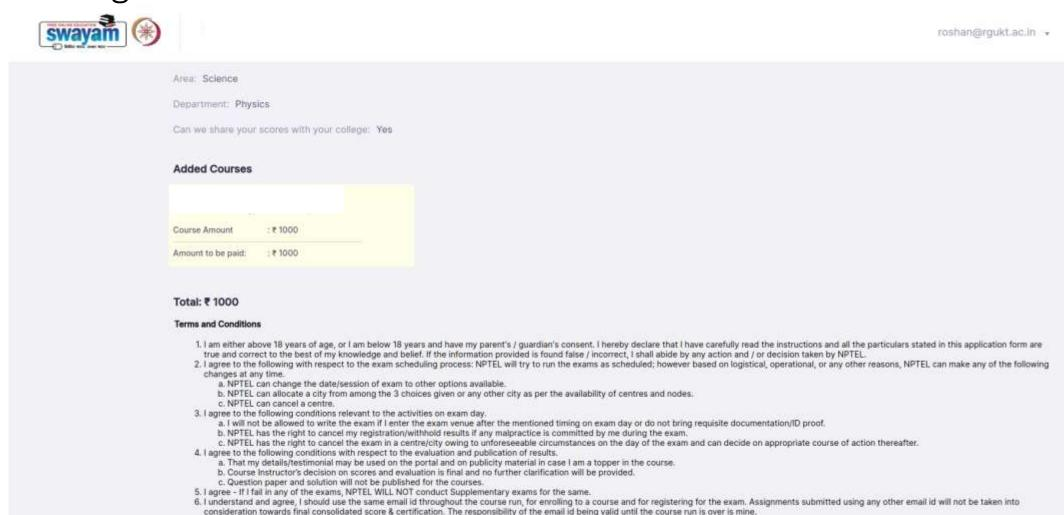


Step 7 : Review All Details



Step 8: Review All Details and PAYMENT

Mode of payment: Online payment - debit card/credit card/net banking



I agree to all the above

BEST WISHES

In Case of any queries, Please feel free to contact the undersigned :

Mr. S Chand Rakesh Roshan SWAYAM NPTEL Coordinator RGUKT Basar